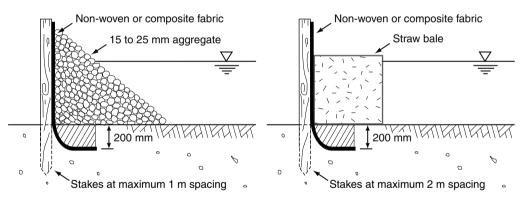
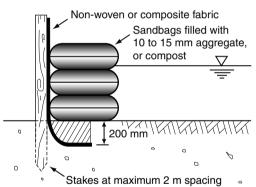
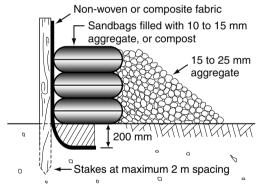


(b) Ideal placement of filter pond adjacent a watercourse





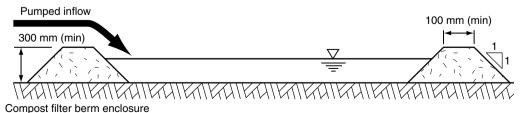


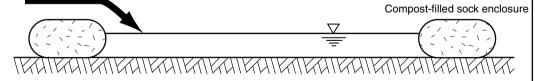
(c) Fabric and aggregate sidewall arrangement

(d) Fabric and straw bale sidewall arrangement

(e) Fabric and sandbag sidewall arrangement

(f) Fabric, sandbag and aggregate sidewall





(g) Typical arrangement of a compost berm filter pond

(h) Typical arrangement of a compost sock filter pond

Drawn:	Date:		
GMW	Mar-10	Filter Ponds	FP-01

atchments & Creeks Ptv Lt